

NEPEAN Building & Infrastructure is a division of NEPEAN, Australia's largest privately owned engineering, mining services and industrial manufacturing organisation.

Through our renowned Weldlok® brand, NEPEAN Building & Infrastructure manufactures and supplies an extensive range of fabricated gratings and handrails. These products include forgebar grating and walkways, specialist drainage grates, and handrail systems manufactured from steel and aluminium. We also supply walkway grating manufactured from fibre-reinforced plastic (FRP).

This brochure is designed to assist the architect, draughtsperson, engineer, fabricator and specifier in the correct selection of our Weldlok Balltube® steel handrail system.

CONTENTS

Company Profile	2	
General Information	3	
Specifications	4	
Installation	4	
Component Dimensions	5-10	
Component Weights	11	
Ordering Information	11	



Weldlok Balltube® Hand Rail

Weldlok Balltube® Handrail

The Weldlok Balltube® Handrail System sets the standard for time and cost saving in the installation of walkways, stairs and ladders.

The modular Weldlok Balltube® system allows speedy erection and finishing, with a minimum of onsite welding, providing considerable savings in time and labour costs.

Components delivered to site include fully galvanised stanchions, rails, bends, kickplates, slip-joints, closures, etc., ready for trouble-free erection.

NEPEAN Building & Infrastructure's unmatched resources include the best modern equipment and manufacturing techniques, including a galvanising facility, all under one roof. These facilities are backed by advanced quality control systems and our team of experienced personnel, ensuring immediate response to customer needs, quick delivery and co-ordinated after-sales service.

We can also supply a total package, including Weldlok Balltube® Handrail System, forgebar gratings, stair treads and walkway modules. The Weldlok Balltube® Handrail System is designed and manufactured to the requirements of Australian Standard AS1657-2018.







Specifications

Standard Duty Stanchions

Standard duty stanchions are manufactured from 40 NB tubing [48.3mm OD x 3.2mm wall thickness].

Heavy Duty Stanchions

Heavy duty stanchions are manufactured from 40 NB tubing [48.3mm OD x 4.0mm wall thickness].

Stanchion Pitching

Australian Standard AS1657 recommends a maximum pitching of 2 metres for stanchions.

Stanchion Handing

Handing of stanchions is from point of view on stairway or platform, facing the inside of the stanchion. Those on the right-hand side are suffixed 'R', those on the left-hand side are suffixed 'L'.

Rails

Standard drilled openings on Balltube stanchions allow for a top rail of 32 NB (42.4mm OD) and a mid-rail of 25 NB (33.7mm OD). Hole sizes for 40 NB (48.3mm OD) and 20 NB (26.9mm OD) rails in either top rail or mid-rail positions are also available. Rails are supplied in medium gauge, with a maximum length of 6.5m.

Kickplate Mounting Brackets

Manufactured from 40mm x 40mm x 5mm angle x 85mm long, with two 14mm diameter slotted holes, to suit 100mm kickplate.

Kickplates

Standard kickplates are 100mm x 6mm in 6m lengths. Other sizes available on request.

Base Plates

All base plates (except BPAM type) are 75mm x 146mm x 10mm with 18mm diameter holes at 102mm centres. BPAM base plates are 65mm x 172mm x 10mm with 18mm diameter holes at 126mm centres. Note: Special base plates can be made to order.

Finish

Standard finish is hot-dip galvanised to AS/NZS4680. Untreated finish available on request.

Specials

Variations on standard stanchions and fittings can be manufactured to individual requirements.

Installation Instructions

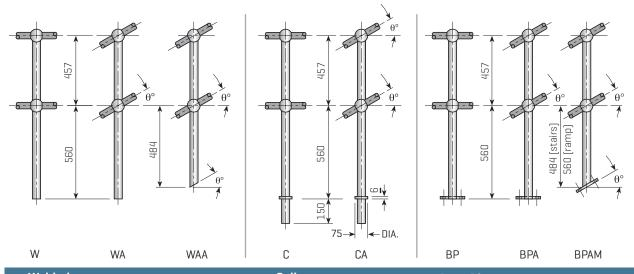
- 1. Loosely bolt stanchions to structure.
- 2. Feed top rails and mid-rail through ball joints.
- 3. Where top or mid-rails join, use slip joint.
- 4. Drill for taper pins. (Ensure the join is inside the ball unit, where possible.)
- 5. Tighten nuts and bolts on stanchions.
- 6. Run approximately 25mm (1 inch) of weld on side or top where ball units join top and mid-rails (not required when using tapered pins).
- 7. Bends and corners to be fully welded then ground and primed with zinc-rich paint.



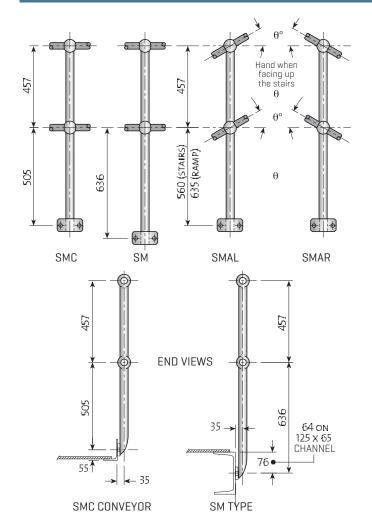
Mega Ball Specifications (Refer page 10)

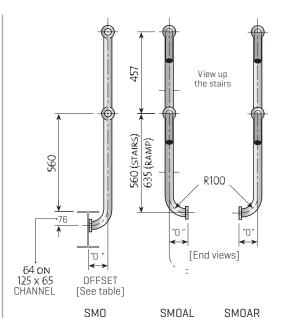
Standard Duty Stanchions – 65 NB (76.1mm 0D x 3.6mm wall thickness). Heavy Duty Stanchions – 65 NB (76.1mm 0D x 4.5mm wall thickness). Spheres – 125mm 0D, to suit 76.1mm 0D piping. Rails – Same duty as stanchions. Supplied in 6.5m lengths. Base Plates – 150mm x 150mm. Thickness 16mm. Holes 20mm 0D. Special Base Plates – Made to requirements. Finish – Hot-dip galvanised or untreated.

Weldlok Balltube® Standard Stanchions



Welded Collar Base Plate



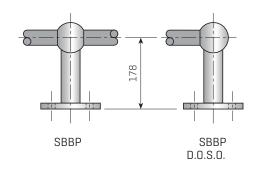


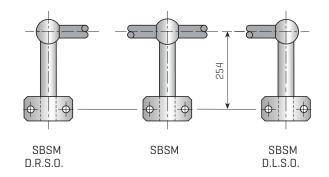
Offset "O" (mm)

Channel	"O" offset	Universal Beam	"O" offset
125 x 65	110	200	110
150 x 75	110	250	110
180 x 75	110	310	120
200 x 75	110	360	125
230 x 75	110	410	125
250 x 90	125	460	135
300 x 90	125	530	140
380 x 100	135		

Side Mounted Side Mounted Offset

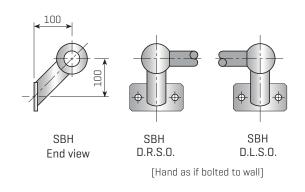
Weldlok Balltube® Standard Single Ball Stanchions

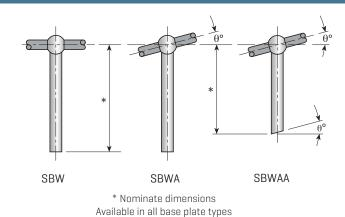




Single Ball Base Plate

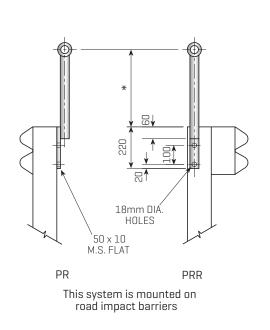
Single Ball Side Mounted

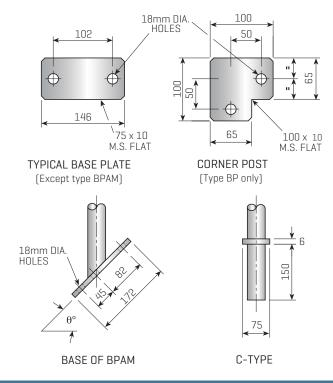




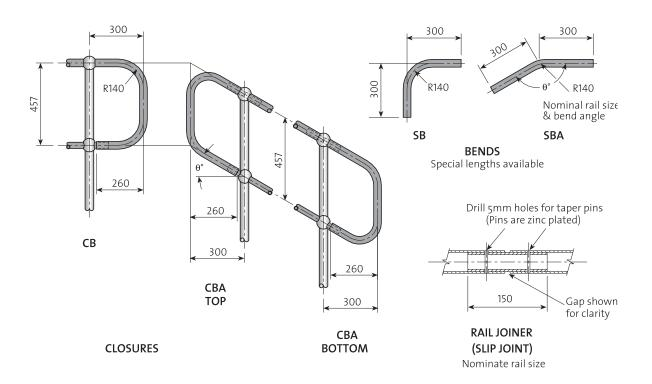
Single Ball Offset Handrail

Single Ball Welded

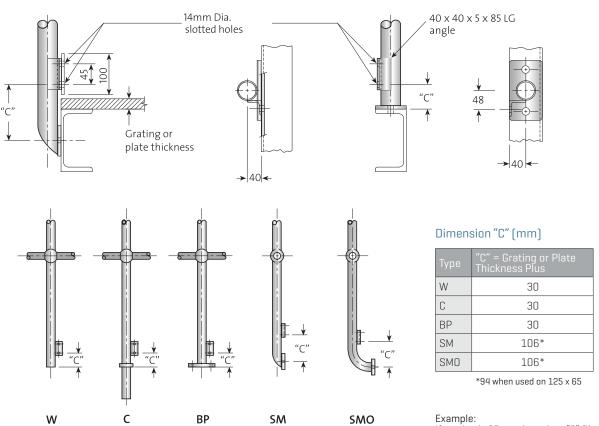




Weldlok Balltube® Standard Closures, Joiners and Bends



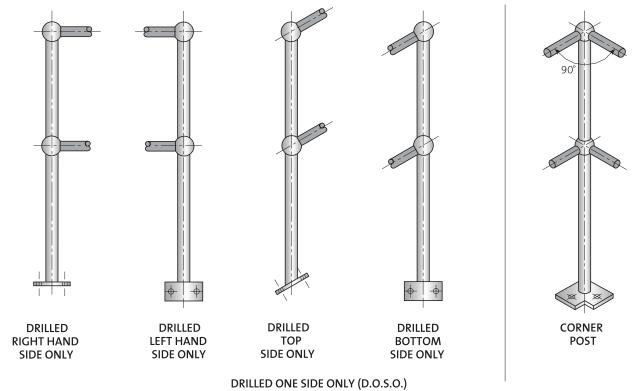
Weldlok Balltube® Kickplate Mounting Brackets



Note: Kickplate mounting brackets are an optional extra

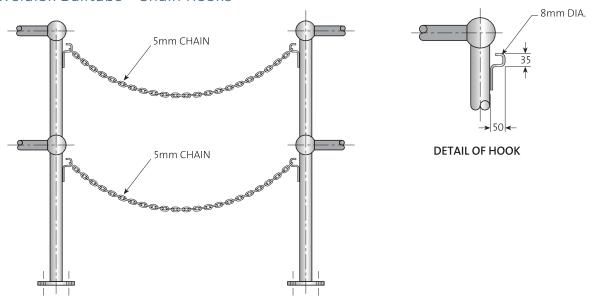
Example: If grating is 25mm deep then "C" Dimension = 55mm for types W, C, & BP.

Weldlok Balltube® Special Drilling for Rails



These combinations of drilling are available on full range of standard stanchions

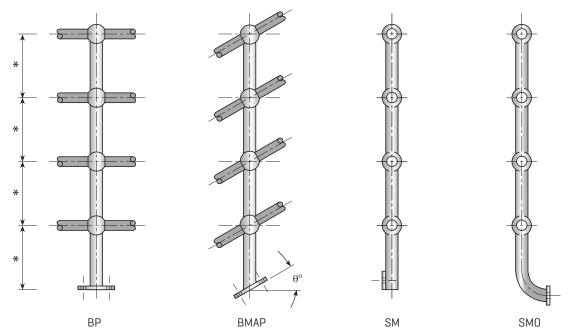
Weldlok Balltube® Chain Hooks



D.O.S.O. STANCHIONS WITH CHAIN HOOKS

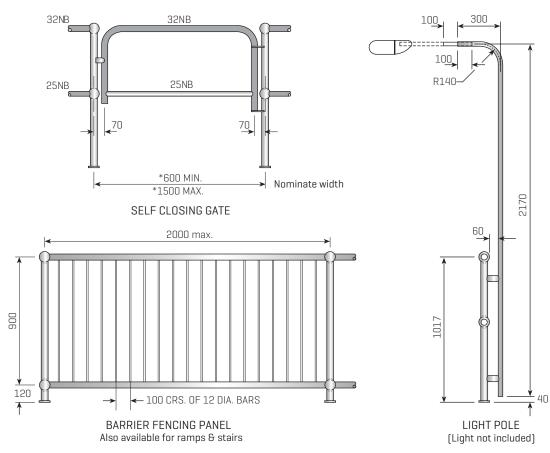
Specify whether top rail only or both rails 5mm heavy duty chain available on request

Weldlok Balltube® Multi Ball Stanchions



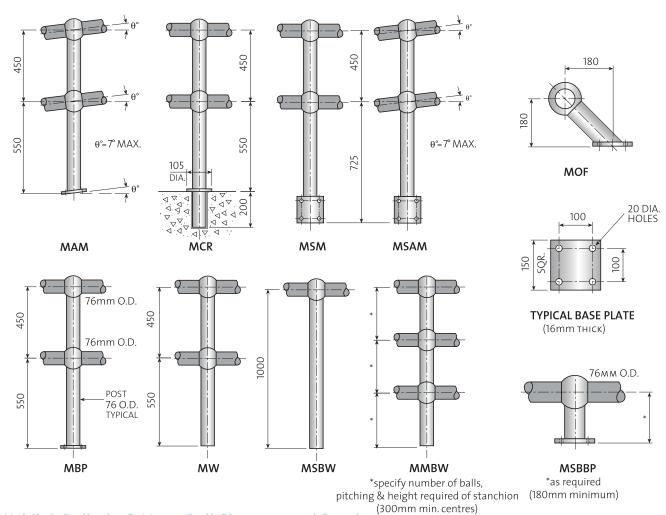
*Specify number of balls, pitching & height required of stanchion (150mm minimum centres) Multi ball stanchions are available in any of the range of Balltube stanchion configurations

Weldlok Balltube® Handrail Accessories

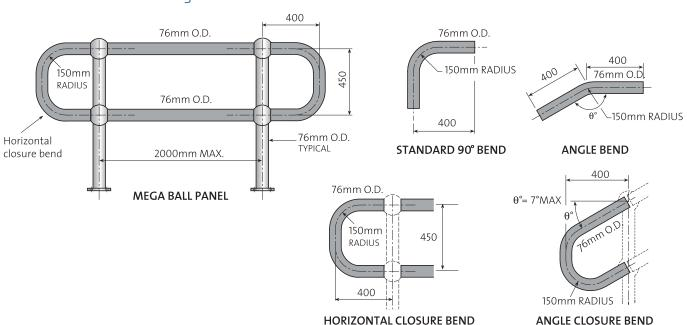


Weldlok Balltube® Mega Ball Component Dimensions

Weldlok Balltube® Mega Ball Stanchions



Weldlok Balltube® Mega Ball Closures and Bends



Weldlok Balltube® Handrail Weights

Weldlok Balltube® Standard Closures, Joiners and Bends

Weldlok Balltube® Stanchions

Туре	3.2mm Wall Thickness	4.0mm Wall Thickness
BP	4.8 kg	5.3 kg
BPA	4.8 kg	5.3 kg
С	4.9 kg	5.4 kg
CA	4.9 kg	5.4 kg
W	3.9 kg	4.4 kg
WA-WAA	3.9 kg	4.4 kg
SM	5.0 kg	5.6 kg
SMO	5.3 kg	5.9 kg
SMA	4.9 kg	5.4 kg
SMC	4.9 kg	5.4 kg
SMOA	5.3 kg	5.9 kg
BPAM	4.5 kg	5.0 kg
SBW	3.9 kg	4.4 kg
SBWA	3.9 kg	4.4 kg
SBBP	1.7 kg	2.0 kg
SBSM	2.0 kg	2.3 kg
SBH	1.3 kg	

Mega Ball Stanchions

Туре	N.B.	Weight
MAM	65	11.50 kg
MCR	65	10.50 kg
MSM	65	12.65 kg
MSAM	65	12.65 kg
MBP	65	11.50 kg
MW	65	8.70 kg
MSBW	65	8.10 kg
MOF	65	5.30 kg
RAIL – Standard Duty	65	6.51 kg/m
RAIL – Heavy Duty	65	7.90 kg/m

Weights based on wall thickness of 3.6mm $\,$



Bends & Closures

Туре	N.B.	Weight
SB, SBA	32	1.8 kg
SB, SBA	25	1.4 kg
SB, SBA	20	0.9 kg
СВ	32	2.8 kg
СВ	25	2.2 kg
CBA	32	2.8 kg
CBA	25	2.2 kg

Rails & Kickplates

Туре	Weight
32 N.B. Rail	3.2 kg/m
25 N.B. Rail	2.5 kg/m
20 N.B. Rail	1.6 kg/m
100 x 6 Kickplate	4.8 kg/m

The above weights for rails and bends are based on medium gauge pipe.

Ordering Information

Important When Ordering

- 1. Nominate duty of stanchions (standard or heavy duty).
- 2. Specify finish required for stanchions (galvanised or untreated).
- 3. Nominate type of stanchion (see codes in this brochure).
- State top rail and mid-rail sizes required in nominal bore pipe sizes.
- 5. If kickplate mounting bracket is required, nominate handing and dimension "C" (refer to page 7). Note: Right-hand location of kickplate is standard and will be supplied on RH unless otherwise nominated.
- 6. If stanchions are offset type, state "O" dimension from selection table on page 5.
- 7. If stanchions are angled type, specify angle of elevation.
- 8. If stanchions are to be drilled one side only, nominate handing.
- Any variations to normal stanchions should be noted and drawing supplied.
- 10. Supply list of all joiners and split pins, rails, kickplates, etc.

Information contained in this brochure is supplied in good faith and with the view to assist the user in the correct selection of our products. While every care is taken to ensure that the information contained in this brochure is correct, no warranty is made nor is any condition expressed or implied. As the use of products sold is beyond our control, a condition of purchase is that the purchaser accepts responsibility for ensuring that products purchased are suitable for the intended use. NEPEAN Building & Infrastructure is committed to continual product improvement and therefore reserves the right to change details and designs without notice. ® NEPEAN Building & Infrastructure, December 2018.

NEPEAN Building and Infrastructure

Originally founded as Graham Group, NEPEAN Building & Infrastructure is one of Australia's largest fully integrated manufacturer and supplier of metal products for the industrial and commercial building sectors.

Weldlok®

Grating, handrail and drainage products

Galintel®

Galvanised steel lintels and retaining wall posts

Mastermesh®

Expanded and perforated metals

Galserv®

Hot-dip galvanising

National Sales Branches

New South Wales

137 Rookwood Road PO Box 57 Yagoona NSW 2199 P: + 61 2 9707 5088 F: + 61 2 9707 5050

E: nsw.bi@nepean.com

Victoria

171 Derrimut Drive Derrimut VIC 3030 P: + 61 3 8353 3701 F: + 61 3 8353 3709 E: vic.bi@nepean.com

Queensland

967 Nudgee Road PO Box 283 Banyo QLD 4014 P: + 61 7 3633 1333 F: + 61 7 3633 1313 E: qld.bi@nepean.com

Western Australia

98 Campbell Street Belmont WA 6104 P: + 61 8 9230 8466 F: + 61 8 9277 7742 E: wa.bi@nepean.com

Head Office

137 Rookwood Road PO Box 57 Yagoona NSW 2199 P: + 61 2 9707 5000 F: + 61 2 9707 5050 E: bi@nepean.com

Information contained in this brochure is supplied in good faith and with the view to assist the user in the correct selection of our products. While every care is taken to ensure that the information contained in this brochure is correct, no warranty is made nor is any condition expressed or implied. As the use of products sold is beyond our control, a condition of purchase is that the purchaser accepts responsibility for ensuring that products purchased are suitable for the intended use. NEPEAN Building & Infrastructure is committed to continual product improvement and therefore reserves the right to change details and designs without notice. All dimensions listed in this brochure are nominal sizes.

© NEPEAN Building & Infrastructure, December 2018.





www.weldlok.com.au