







Colour Options	6
Choose a finish to suit any style and budget.	
Tables	8
Arcade	10
Cubit	12
Profile	14
Silhouette	16
Stride	18


Matrix Flip Top Table	20
Focus Flip Top Table	22
Velocity Flip Top Table	24
Clyde Coffee Table	26
Plaza Coffee Table	28

Frame Coffee Table 30

Storage	32
Unilock Lockers	34
Ultimet Storage	36

Think tables and storage. Think OfficePace.


Make the best use of your workspace. Our wide selection of table and storage options add style, functionality and flexibility to every office.





Whether you're after a welcoming coffee table for a reception space, a professional boardroom table or a versatile meeting room table, you'll find the perfect choice that's just right. We offer an extensive range of occasional, conference, training and collaborative workspace tables, designed to offer flexible and functional options. Many of our tables can be used in endless configurations and can be adapted to suit any space, from training rooms to break-out areas. No matter the size or shape of the office space, you're sure to find just the right fit.

As well as being stylish, our office tables are highly practical and versatile – they combine impressive looks with adjustable legs and feet, and quality finishes. You can also choose from a range of shapes, colours, and sizes, to best match the office décor and style. We also manufacture many of our tables in Australia, so have total control over the production process and can guarantee short lead times.



Practical and efficient storage options

When it comes to storage, every office needs practical and efficient options. Research shows that a clean and uncluttered space boosts productivity and focus, so we've got every storage solution covered. Our extensive range includes personal storage, filing cabinets, lockers and bookcases. And, with a trusted network of Australian and international suppliers, we can configure or customise a storage solution to suit any workplace need.

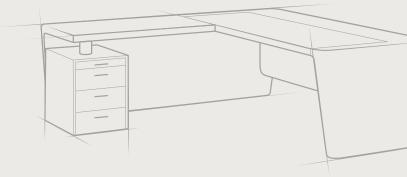
Steadfast service and decades of expertise




At OfficePace, our range of tables and storage solutions will help you create a standout space that inspires people and productivity. What's more, our business is founded on a proven track record and decades of expertise. We're big enough to handle huge projects, but small enough to inject agility – with the unwavering personal service of a thirdgeneration family business.

Set the tone: colour options

Every workplace is individual just like the people within it. Choose to match finishes for consistency and cohesion or mix & match to create distinctive looks across teams.







Melamine Colour Range

Polar White	White	Select Beech	Young Beech	Curly Birch	New Graphite	Ironstone
Parchment	Alaskan	Oyster Grey	Oyster Linea	Milkwood	Seasoned Oak	Black (Vertical surfaces only)
						surraces only)
Fox	Rural Oak	Classic Oak	Natural Walnut	Honey Elm	Silver Ash	

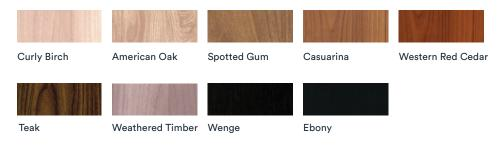
Standard leg colours



Custom leg colours

Signal Red	French Blue	Yellow Gold	Viper Green	Shoji White	Silver Reign	Blueit
Champagne	Bronze Pearl	Fresh Gold	Notre Dame	Monument	Satin Black	

Custom timber-look leg colours (Stride Tables only)



Note: Due to many factors, but not limited to the following: customer monitor calibration and printing processes, colours represented within this brochure are indicative only. Please request a sample swatch if unsure about colour accuracy.





Arcade Tables

Square, rectangle or round, Arcade Tables are designed to fit any office or meeting space. Beautiful black and chrome frames topped by simple, elegant table tops make an ideal match that works.

Rectangular or round table configurations



Features:

Modern combination of black and chrome

Large range of sizes and configurations available

Easy to assemble

Add power/data for extra functionality

10 year warranty

Standard table height of 695mm, excluding worktop

All tables over 2400L have centre legs

Ŵ

Arcade Rectangular Table Frame

Top Width	Top Width	Top Depth	Frame Height*
Express Range			
900mm	3900mm	900mm	695mm
1200mm	4200mm	1200mm	
1500mm	4500mm	1500mm	
1800mm	4800mm	1800mm	
2100mm	5100mm		
2400mm	5400mm		
3000mm	5700mm		
3600mm	6000mm		



Arcade Small Round Table Frame

Top Diameter	Frame Height*
Express Range	
800-1050mm	695mm



Arcade Large Round Table Frame

Top Diameter	Frame Height*
Express Range	
1200mm	695mm
1350mm	
1500mm	
1800mm	



Cubit Tables

Cubit Tables are the ideal solution for the modern office. The quality finish ensures stunning results and great value.

Cubit Tables are extremely flexible and can be used in multiple situations from boardrooms and break-out areas to training rooms.

Cubit Tables are designed so that you can have a table in your desired size, at an affordable price.

Combine Cubit Table bases with any of our standard range melamine tabletop colours to create the perfect office table solution.





Boardroom Table Frame

Frame Width	Frame Depth
900mm	900mm
1200mm	1200mm
1500mm	1500mm
1800mm	
2100mm	
2400mm	
2700mm	
3000mm	
3300mm	
3600mm	



Training Table Frame

Code	Frame Size
Express Range	
FCFLIP1100	1100mm
FCFLIP1400	1400mm
Frame Width	Frame Depth
Extended Range available in	
Extended Range available in 1200mm	600mm
	600mm 750mm
1200mm	
1200mm 1500mm	750mm



Stylish Cubit leg

Features

Functional and modern office tables

Boardroom tables, training tables, bar tables and coffee tables, with the stylish Cubit leg

Bar Table frames now available

Available in white or black

Large range of sizes available

Easy to install, add power/data boxes for extra functionality

10 year warranty



Coffee Table Frame

Frame Width	Frame Height	Frame Depth
600mm	450mm	600mm
1200mm		



Bar Table Frame

Frame Width	Frame Height	Frame Depth
1200mm	1050mm	900mm
1500mm		1200mm
1800mm		
2100mm		
2400mm		
2700mm		
3000mm		
3300mm		
3600mm		

Profile Tables

With a perfect combination of function and aesthetics, Profile Tables will make any meeting area, boardroom or training centre a masterpiece.

Ensure your workspace looks uniform using Profile Tables in meeting rooms, lunch rooms, waiting rooms and anywhere else you require.



Features:

- Select from Stylish chrome, black or white powder coat finish
- Add Power/Data boxes for extra functionality
- Integrated cable management in leg
- Easy to assemble
- Modular leg design multiple configuration options
- Available in rectangular, round and coffee table configurations

Round Table Frame

Code	Top Size (mm)
Express Range	
PROT900DIA	900DIA
PROT1200DIA	1200DIA

Coffee Table Frame

Code	Top Size (mm)
Extended Range	
PROTCOF09	900DIA
PROTCOF12	1200DIA







Rectangular Table Frame

Code	Top Size (mm)
Express Range	
PROT0909	900W x 900D
PROT0912	1200W x 900D
PROT0915	1500W x 900D
PROT0918	1800W x 900D
PROT0921	2100W x 900D
PROT0924	2400W x 900D
PROT0930	3000W x 900D
PROT0936	3600W x 900D
PROT1212	1200W x 1200D
PROT1215	1500W x 1200D
PROT1218	1800W x 1200D

Code	Top Size (mm)
Express Range	
PROT1221	2100W x 1200D
PROT1224	2400W x 1200D
PROT1230	3000W x 1200D
PROT1236	3600W x 1200D
PROT1515	1500W x 1500D
PROT1518	1800W x 1500D
PROT1521	2100W x 1500D
PROT1524	2400W x 1500D
PROT1530	3000W x 1500D
PROT1536	3600W x 1500D
PROT1860	6000W x 1800D

Silhouette Tables

Silhouette tables add an extra dimension to your workspace.

The Silhouette Table range is made from durable high quality stainless steel and can be used in many applications in the workplace.

Available in 3 different base sizes and in a white, black or brushed silver finish.



Silhouette Table Base

Base Size	Total Height	Max Top Size
450mm DIA	450mm	1000mm DIA
500mm DIA	720mm	1000mm DIA
700mm DIA	720mm	1200mm DIA

* Standard Bar Table Height 1075mm (with worktop)







Features:

- 3 different base sizes
- Stainless steel base
- 10 year manufacturer's warranty
- Easy to assemble
- Non-scratching rubber feet
- Fully welded durable top plate
- Now available in bar height!*





Stride Tables

With their simple sophistication and an impressive range that draws people together, Stride tables are perfect for teamwork, meetings and client catch-ups.

Finishes:

Black or white powdercoated frame

Select from a large range of standard worktop colours

Optional extra: 22 custom leg finishes: 13 colours + 9 wood-grain looks Perfect for teamwork

Stride Straight Tables

Frame Width	Frame Depth	Frame Height*
Extended Range		
600-700mm	600-700mm	695mm
750-900mm	750-900mm	
900-1200mm	900-1200mm	
1350-1750mm	1200-1500mm	
1750-2400mm	1500-1800mm	
2500-3200mm†		
3200-4000mm†		

Stride High Tables

Frame Width	Frame Depth	Frame Height*
Extended Range		
750-900mm	750-900mm	1025mm
900-1200mm	900-1200mm	
1350-1750mm		
1750-2400mm		
2500-3200mm†		
3200-4000mm ⁺		

Stride Round Tables & Coffee Tables

Frame Width	Frame Depth	Frame Height*
Extended Range		
900-1200mm	900-1200mm	425mm



Stride Square Tables & Coffee Tables

Frame Width	Frame Depth	Frame Height*
Extended Range		
600-750mm	600-750mm	425mm
750-1200mm	750-1200mm	695mm
800-1200mm	800-1200mm	
1500-1800mm	1500-1800mm	



* Frame Height without worktop. † Includes 1 shared leg.

Matrix Flip Top Table

Matrix Flip Top tables can be used in endless configurations.

The Matrix Flip Top table is designed to impress and versatile enough to fit into so many office applications. From boardrooms and training rooms to lunch and break-out areas, the Matrix table provides an easy to use solution that will add class to the area.

Matrix Flip Top tables are available in the classic Black and Chrome finish.



Matrix Flip Top Table

Code	Frame Width	Frame Height*	Top Width	Top Depth
Express Range				
MTXFL130	1300mm	710mm	1500-1800mm	700-900mm
MTXFL130	1600mm	710mm	1800-2300mm	700-900mm
Extended Range				
MTXFL110	1100mm	710mm	1200-1600mm	700-900mm

* Frame Height including worktop. Available in Black and Chrome finish.

📿 Pr



Features:

Latest design

5 year warranty

Easy to use

Quick to assemble

Stylish Black and Chrome finish





Focus Flip Top Table

The brand new solution for all training table needs.

Focus Flip Top Tables are a stylish and functional folding table solution available at an affordable price.

The new range of flip top tables are easy to assemble, fast and convenient. Durable locking castors allow instant rearrangement as needs change from one day to the next. These tables also nest together for space-saving storage.



Focus Flip Top Table

Code	Frame Width	Frame Height*	Top Width	Top Depth
Express Range				
FCFLIP1100	1100mm	695mm	1200-1800mm	600-900mm
FCFLIP1400	1400mm	695mm	1500-2100mm	600-900mm
Extended Range				
FCFLIP1100-BLK	1100mm	695mm	1200-1800mm	600-900mm
FCFLIP1400-BLK	1400mm	695mm	1500-2100mm	600-900mm

* Frame Height without worktop.

Express Range frame is available in Silver or White and Extended Range frame is available in Black Powdercoat.



Features:

Leg frames available in silver, white or black finish

Two rail lengths available to suit 1200-2100mm

Quick to assemble

Easy to use and store

5 year warranty









Velocity **Fliptop Tables**

Velocity Fliptop Tables can be used in so many office situations; boardrooms, open plan office areas, meeting room tables, in break out areas and for training events. Simply flip up and nest the tables to store until your next event.

Their high quality mechanism contains no breakable plastic parts and is easy to use, simply flip and store.

Velocity Fliptop leg frames are now stocked in 3 powdercoat finishes, Silver, Chrome and White and come with a 10 year manufactures warranty. Flip and store Heavy duty, fully locking castors

Velocity Fliptop Table

Code	Description	Frame S	ize (mm)
Express Rang	e		
VFT1160	Silver, White or Chrome	1160W	Min Top Width 1500. Max Top Width 1800. Min Top Depth 700. Max Top Depth 900.
VFT1560	Silver, White or Chrome	1560W	Min Top Width 1800. Max Top Length 2100. Min Top Depth 700. Max Top Depth 900.
VFT-CONN	Flip Top Table Connector Set		
Extended Rar	nge available in		
VFT460	Silver, White or Chrome	460W	Min Top Width 600. Max Top Width 900. Min Top Depth 700. Max Top Depth 900.
VFT660	Silver, White or Chrome	660W	Min Top Width 800. Max Top Width 1200. Min Top Depth 700. Max Top Depth 900.

* Standard Bar Table Height 1075mm (with worktop)



Features:

Easy to use and store

Leg frames available in chrome, silver and white finish

Heavy duty, fully locking castors

Available in 4 different rail lengths

Fully welded mechanisms, no breakable parts

10 year manufacturer's warranty

Optional extra: Velocity Fliptop Table connector set



* Velocity Fliptop Table image features non-standard melamine worktops.



Clyde **Coffee Table**

Designed for durability, style & function, freshen up your workspace with the high quality solid timber Clyde coffee table.

Select from a range of melamine colours



Options

Timber legs stained to your selection Top finish to your selection Recommended top size 600-800 diameter

Description	Overall Height	Overall Width	Frame Weight
	(mm)	(mm)	(kg)
Clyde Coffee Table	375mm (without top)	375	3





4 leg timber coffee table frame
Standard in ash wood with clear polish
Select from a range of melamine colours
To suit top sizes 600-800mmDIA
Frame height 375mm (without top)
Designed to match the Bonnie chair
5 year warranty





Plaza Coffee Table

Create an elegant centrepiece with the eye-catching Plaza Coffee Table. A versatile statement piece designed to adapt to any space from receptions and waiting areas to office breakout spaces.

> Available 400mm or 450mm high

Options

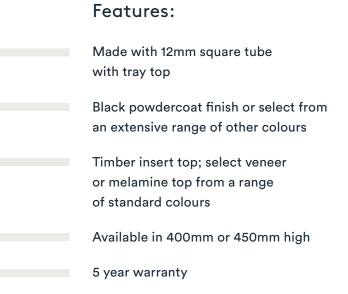
Standard Interpon powder coat colours from: Interpon Excel, Interpon Living Series, Interpon Color Vitality & Interpon Color Energy ranges Timber insert top: veneer or commercial board to selection

Description	Overall Height (mm)	Overall Width (mm)	Overall Length (mm)
Plaza Coffee Table 500w	400 or 450	500	500
Plaza Coffee Table 600w	400 or 450	600	600
Plaza Coffee Table 700w	400 or 450	700	700



Timber

insert top





Black powdercoat finish



Frame Coffee Table

The Frame Coffee Table offers a completely customisable solution. Choose the colours and exact dimensions of your custom-made coffee table to create a unique table to suit your space.

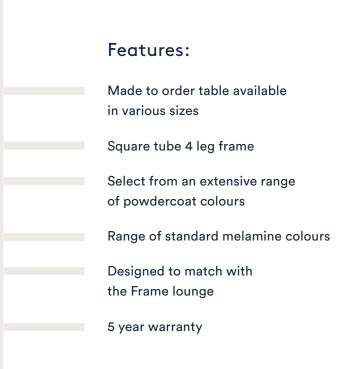


Options

Laminate, veneer or glass table top material to your selection

Description	Overall Height	Overall Width	Overall Length
	(mm)	(mm)	(mm)
Frame Coffee Table	Mac	le to order table available in various	sizes
















Unilock Lockers

Secure storage for large groups with endless options.

Unilock Lockers are simple but striking. The modular units are available in 20 standard colours and have 3 lock options. Whether you require secure storage for small personal items, large hanging items or bulky lightweight items, Unilock will be the best solution.



Unilock 1 Bay, Wave Door - 2 Tier (1x Coat Rail per Tier)

Code	Height	Width	Depth
Extended Range			
UNIL001	1900mm	300mm	500mm




Unilock 1 Bay, Square Door - 2 Tier (1x Coat Rail per Tier)

Code	Height	Width	Depth
Extended Range			
UNIL003	1900mm	300mm	500mm



 \mathcal{A}





Features:

Available in 20 standard colours

Key lock, Manual Code lock and Electric code lock options available

Choose your size and configuration

Made to order in Australia

10 year warranty

Unilock 1 Bay, Square Door - 4 Tier Unilock End Panel

Code	Height	Width	Depth
Extended Range			
UNIL003	1900mm	300mm	500mm
UNIL004	1900mm	400mm	500mm

Code	Height	Width	Depth
Extended Range			
UNILEP	1800mm	500mm	



Unilock Manual Code Lock

00000	i loigitte i	· · · · ·	Deptil
Extended Range			
UNILMAN	(per door)		

Unilock Seat and Shoe Storage - Suits 2 Door Square Unit

UNILSSS

(per bay)



Unilock Electronic Code Lock Extended Range

UNILELEC

(per door)





Ultimet Storage

The Ultimet storage range makes any office look and operate at a whole new level. Use Ultimet in any office application to create the perfect storage situation.



Tambour Cupboard

Code	Height	Width	Depth
Express Range			
ULTITAMB690	690mm	900mm	450mm
ULTITAMB1000	1000mm	900mm	450mm
ULTITAMB2000	2000mm	900mm	450mm

Lateral File Unit - 2, 3 & 4 Drawer

Code	Height	Width	Depth
Express Range			
ULTILAT2D	690mm	900mm	450mm
ULTILAT3D	1000mm	900mm	450mm
ULTILAT4D	1300mm	900mm	450mm



Caddy Unit with Tambour Door - Left or Right Hand Drawers

Code	Height	Width	Depth
Express Range			
ULTICADD9045LHS	610mm	900mm	450mm
ULTICADD9045RHS	610mm	900mm	450mm





Features:

Range includes caddy units, lateral file units, mobile pedestals and tambour cupboards

In stock in white powdercoat

Fully locking

Locking castors

Adjustable shelf in caddy unit and tambour cupboards

Add an Ultimet Planter Box to a lateral file or tambour cupboard

Warranty: 10 years



Deluxe Mobile Pedestal (Square Front) 2 File Drawer

Code	Height	Width	Depth
Express Range			
ULTIDELUXFF	684mm	395mm	500mm



Deluxe Mobile Pedestal (Square Front) 2 Box Drawers, 1 File Drawer

Code	Height	Width	Depth
Express Range			
ULTIDELUXBBF	600mm	395mm	500mm
Extended Range			
ULTIDELUXBBF-BLK	600mm	395mm	500mm

Pull Out Hanging File Frame



Code	Size	
Express Range		
ULTIFF	To suit 900W Tambours	

Planter Box			
Code	Height	Width	Depth
Express Range			
ULTIPB	200mm	900mm	450mm









Call us today on 1300 542 542